

ABB-free@home®

Making home automation easier than ever

Contents





Freedom

Intelligent home Total networking NEW: Integration of the home appliances

System

10	Personal comfort scenes	22
12	Presence simulation	25
18	The everything-off function	26
	Control options	28
	REACT. Energy for your	
	home at all times	30

CONTENTS 3





Advantages

Range

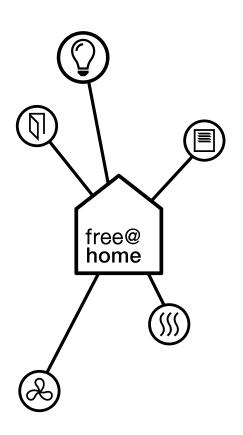
One system – many extensions	34	individual possibilities	42
Easy to operate	36		
Creating scenes	38		
One system – different types of installations	40		



Just as you like it

The Smart Home

The perfect daily routine. With ABB-free@home®, the entire home can be controlled not only with switches, but now even more practically: by smartphone or tablet and via touch or voice control. This allows home automation to be managed in a way that's mobile and smart, precise and flexible. For example, if the light atmosphere needs to be changed, tapping on the touchscreen or a simple voice command moves the blinds or changes the colours of the lights. Experience the future of smart living today.





LIBERATING

As an innovative home automation system, ABB-free@home® offers an endless number of possibilities for creative design. This allows the home to be equipped with personal concepts and preferences. Both today and in the future.






Free choice

Live as your heart desires

Smart. ABB-free@home® transforms the house or the apartment into an intelligent home. Whether blinds, lights, heating, air-conditioning or door communication – comfort, safety and efficiency can finally be remotely controlled. Via a switch on the wall, via voice control or with a smartphone, tablet or personal computer.

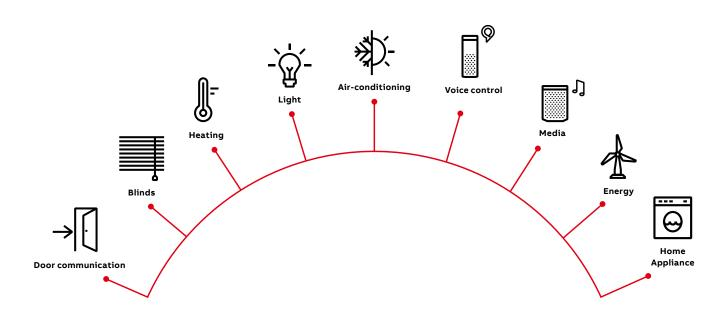


LIBERATING 11

The pleasure of simplicity

ABB-free@home® makes daily life easier. You can manage blinds, lights, heating, air-conditioning and door communication using just one system. The smartphone becomes the remote control in the house. It allows you to raise the blinds and switch on the radio

in the kitchen with the touch of a button while you are still in bed – or to deactivate all lights and devices via a switch when leaving the house. Very convenient. Extremely comfortable. Very energy efficient. The setting of these scenes is as easy as can be – to suit the mood or situation.



Open for new ideas

With ABB-free@home® everyone can determine for themselves how they want to use the smart living technologies. Both individual functions, such as heating or control

of blinds, or a combination of different functions can be implemented. Over the course of time the system can also be flexibly extended, if one so desires. Freedom of choice at all times.

Total networking

Blinds, lights, heating, air-conditioning, door communication

Comfortable right from the start. It begins with commissioning and continues later when used as a part of daily life. With ABB-free@home® all applications in and around the house are amazingly easy to combine.

Blinds

Whether blind, roller blind, awning or roller door – with ABB-free@home®, sun protection and energy-saving could not be easier. Opening and closing, as well as adjustment of slats can be automated and controlled with switches, ABB-free@homeTouch (two sizes are available: 7" and 4.3") or the app for smartphone or tablet. In addition, a

weather station for protection during a storm, a timer or astro function can be used. It automatically adjusts the blind according to sunrise and sunset. The relevant data are combined in the System Access Point and are precisely implemented. The panel displays a comprehensive overview of all measured values and time settings.



LIBERATING 13

- Provides numerous control options, dependent on brightness, temperature, rainfall and wind speed
- Shows weather data on the smartphone, tablet and display
- Reliably protects blinds and awnings against the effects of weather
- Optimises energy efficiency



Weather station

One thing is certain: the weather cannot be precisely predicted. The weather station records the brightness, temperature, rain and wind speed outside the home. Weather data are sent immediately and linked with actuators to automatically control functions. All important data are clearly displayed in the ABB-free@home® app.









Blind switch

Ready for all operating modes. With either a short or long press of the button for roller blinds, exterior blinds or awnings as well as adjustment of slats. In combination with a wind sensor, the roller blinds, exterior blinds and awnings close up completely and are locked during high wind conditions.

For a reassuring feeling. The various modules interact smoothly with one another, providing extra comfort, safety and efficiency. Every detail is aesthetically lit up, in all locations, both outside and inside the home.



Door communication

The ABB-Welcome door communication system can be integrated into ABB-free@home®. The door communication and home automation can be used together with ABB-free@homeTouch 7". For example, the light switches on when the doorbell rings to see visitors more clearly. And for reasons of safety, the video camera records pictures of visitors at the door when no one is home.





Pictures shown on the display

Practical and convenient. The pictures recorded by the video camera can be displayed on the tablet or smartphone via the ABB-Welcome app. This allows visitors who ring the bell to be recognised even when you are not at home (requires the ABB-Welcome IP gateway and ABB-Welcome outdoor video station).







- Large touch display (7", 17.8 cm), to recognise who is at the door
- Easy operation keys for opening doors, mute function and light
- · Integrated picture memory
- Configuration of "Welcome scenes" when a visitor rings the bell or the door is opened

Smart control via app and voice

Smartphone or tablet becomes the central control unit of the door commu-nication. The ABB-Welcome app also makes remote control via the Internet possible. This makes communication possible with all visitors. Now you are at home everywhere.

LIBERATING 15

Philips hue LEDs

Simply integrate the Philips hue LEDs into the system and control them via ABB-free@ home®. This allows hue lamps to be comfortably controlled via a switch on the wall, or in a scene together with other lamps, even when the smartphone or tablet is not available.

Light control

Life begins with light. With ABB-free@home® it can be optimally used, whether for illuminating individual rooms or the entire house. For example, with striking light scenes – for different moods and to suit the occasion. A pleasant side effect here is the cost-saving and environmentally friendly use of energy.

- Easy to adjust light scenes
- Central or remote control
- Fast activation of emergency lighting
- Support of energy efficiency
- Flexible use
- Philips hue LED integration









Dimmer and movement detector

With ABB-free@home®, rooms or entire buildings can be illuminated according to your requirements. Each situation receives suitable light – whether striking light scenes or emergency lighting. All lights are switched on at once.


Pleasantly economical. The ideal room temperature throughout the day and night is the result of precise control. ABB free@home® connects all components for a fine-tuned indoor climate.



Heating and air-conditioning

Comfortable and energy-saving. The optimum room temperature can be adjusted with ABB-free@home® according to the actual requirement. In ECO mode, the temperature is automatically lowered at night or when no one is home. The heating can be automatically shut off when the windows are open. This reduces the energy consumption – whether for conventional heaters or under-floor heating.

The ideal temperature is never the same. Depending on the time of the day, the room temperature controller provides your personal feel-good temperature. The heating valves are controlled wirelessly – with radio-controlled thermal actuating drives. The room temperature controllers can be integrated into the switch combination. And the window contacts are net-worked wirelessly as well. That is both smart and efficient.

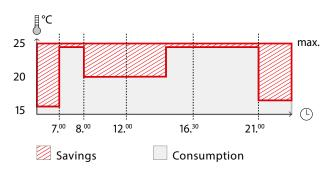


LIBERATING 17



Intelligent thermostat

Radiator Thermostats are active components for individual room temperature control. They control the valve of the respective radiator. These drives use an electric motor to open or close the heating valves. They are battery powered and operate quietly. The ABB-free@ home® network enables the finest nuances to be implemented, for the perfect climate at all times.



Energy savings due to the individual control of heating depending on the time of day

- · Easy to retrofit
- No cooling or heating when windows are open










- Heating to suit individual require ments:
 - depending on the daily routines instead of specific requirements
- For conventional heaters or under-floor heating
- Support of energy efficiency
- ECO mode
- Local operation or remote controlled via app for smartphone and tablet

The smooth integration of modern household appliances into ABB-free@home® offers a variety of options for convenient use. All networked devices with their icons are displayed in the free@home app and the ABB-free@home® panel and can be controlled from there. All functions can also be directly controlled via the wall-mounted pushbuttons, which is possible only with free@home.



All Smart-Home-capable devices from Miele and Home Connect can be integrated in ABB-free@home® without any difficulty.





The washing machine and the drier immediately signal on the panel and the free@home app when they are finished. Practical and time-saving. Because it makes the constant checking in the cellar unnecessary.



Cooking becomes more comfortable. Because now also the light and ventilation of the extractor hood can be integrated into the "cooking scene". And the "everything-off scene" now also switches the extractor hood completely off. Or only its light, if desired. All household appliances can even be conveniently controlled (without app!) via the wall-mounted push-buttons – exclusive with ABB-free@home®.



Always the irritating questions! Did I switch off the light in the cellar? Did I forget to close the refrigerator door? With ABB-free@home® these worries are now a thing of the past. Because the app informs you immediately and also reminds you.



The start into the day gets better and better. Because when the "good morning scene" is selected, also the coffee machine switches itself on - as if by magic.



The oven must be off when there is no one at home. ABB-free@home® ensures that it is switched off as soon as you leave the house. Reliable and safe. To ensure that you have no reason to worry.

THE SYSTEM

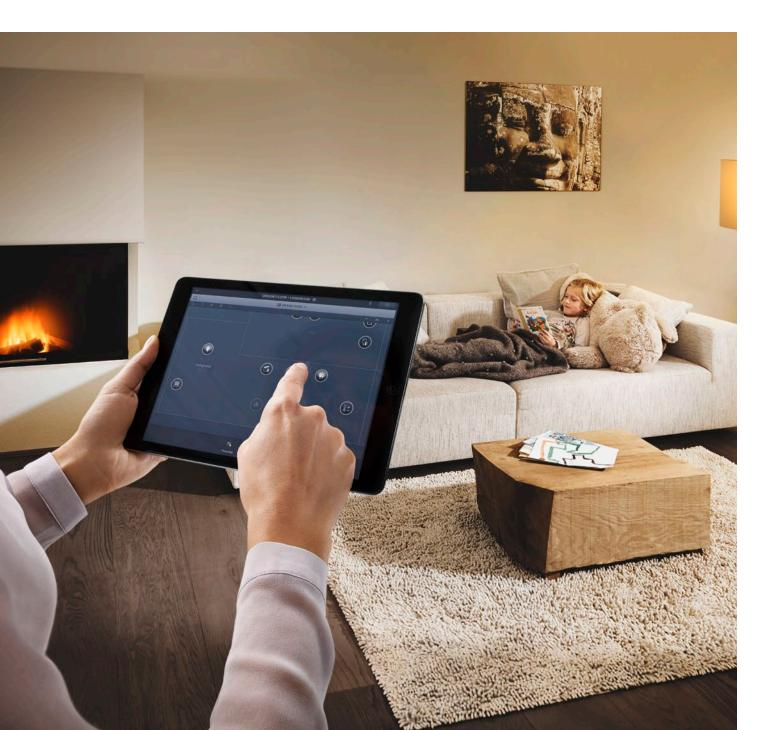
ABB-free@home® is easy to operate and at the same time flexible and adaptable to everyday situations or to those very special moments in life. And here, complete scenes can be played automatically or be set or called up spontaneously to suit the mood.





Atmosphere at the press of a button With a personal comfort scene

For a perfect evening after a long day at work. Simply at the press of a button. ABB-free@home® cares for a friendly reception when arriving at home. With a colourful display of light, pleasant room temperature and your favourite music. Precisely the right atmosphere for relaxing.



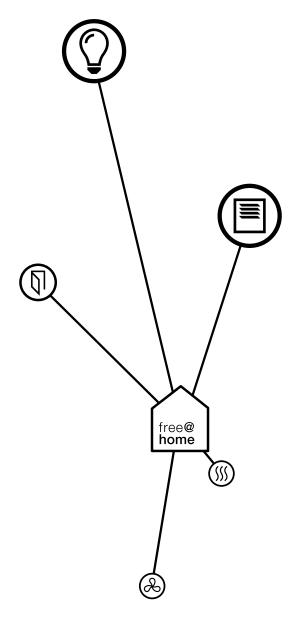
THE SYSTEM 23

Sonos

Never has the enjoyment of music been so comfortable in all rooms. Because the Sonos wireless home sound system harmonizes perfectly with ABB-free@home®. All Sonos loudspeakers can be easily operated fully integrated: via free@home wall sensors and touch panels or via ABB-free@home® app. The replay of music, the selection of your Sonos favourites or the volume control are simplicity itself.

Philips hue LEDs

All functions of the Philips hue LEDs can be integrated in a scene. In addition to the brightness, the colour shade can also be defined in a scene.





Fast change of scene

A single press of the button on the switch, on the ABB-free@homeTouch, smartphone or tablet suffices to call up a complete scene. This, for example, allows a living room to be transformed in a matter of seconds to suit an occasion – for welcoming guests or for a pleasant evening of relaxation.

Simple scene configuration

To create or change your own individual scenes is child's play with ABB-free@home®. An intelligent assistance wizard helps to put together the desired functions. This, for example, allows the working light, cooker hood and Internet radio to be simultaneously activated via a binary output, while also dimming the light at the dinner table – again with a press of a button.

Present and yet not at home

With presence simulation

Everything is in perfect order at home. Because ABB-free@home® brings life into rooms that are at times unoccupied. For this the system stores the habits of the residents while they are at home and then calls them up during their absence.

- Free app for iOS and Android devices
- Integrated picture memory
- Easy remote control via MyBuildings portal powered by ABB Ability




Presence simulation

Always a good feeling. Because the presence simulation of ABB-free@home® records the weekly actions of all devices in the home. And this is how it convincingly simulates the presence of the owners. No matter whether they are on a business trip, on holiday or just shopping around the corner. The impression always remains the same: someone is at home.



Everything controllable

Via the connection to the MyBuildings portal powered by ABB Ability, most functions of ABB-free@home® can now be controlled and activated via remote control. This makes it possible to maintain control – even while on holiday, with maximum protection of one's privacy. Those who do not use a remote control can operate their ABB-free@home® system from the cloud.





Geofencing

The innovative Geofencing function of ABB-free@home® makes it possible for home owners to surround the house or other locations with an imaginary fence. If someone enters or leaves this defined zone, free@home automatically responds with previously specified actions. For example, the system switches off the lights and adjusts the heating, to save energy when all residents have left the house. Or it regulates the room temperature as soon as one leaves the place of work in the evening so that the home is warm and cosy when arriving at home.

Everything off with a single function

A reassuring feeling

The simplest type of switch-off. ABB-free@home® offers this with the everything-off function. It is especially practical when leaving the house. It simultaneously switches off all networked devices in all rooms.




Rest assured

In principle the everything-off function works just like a preset scene. In this case all networked devices are simultaneously switched off in all rooms. Aside from improving safety, this also improves energy efficiency. The everything-off

function is especially practical at the bedside. Before falling asleep the entire lighting in the house can be switched off with just a press of a button. A very practical function that adds comfort and safety.

THE SYSTEM 27



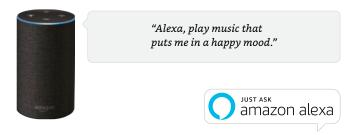
Near and far

The central switch for the everything-off function can be located on the wall near the front door and, of course, at any other location in the house. And for mobile use it can be displayed in the app on the smartphone or tablet.

Easy to use

A variety of control options

The new independence. Creating the perfect indoor climate or ideal illumination can now be done via flexible and precise remote control – with the touch of a finger or voice commands. Operation as simple as desired.



Alexa

Amazon Echo controls lamps, light switches and thermostats, plays music, supplies news and much more – and all this simply via voice control.





"Switch on the ceiling light in the living room."

"Okay. The light 'ceiling light' in the living room has been switched on."

Voice control


The intelligent voice control makes the ABB-free@home® app respond to every word. If you say "Switch the ceiling light on", the system will ask "Do you mean the 'ceiling light' in the kitchen, in the living room or in the bathroom?". Very handy if you don't feel like getting up at the moment.





Tablet and smartphone

The operating concept provides the highest flexibility and mobility because everyone has the choice to control the functions also mobile via the smartphone or tablet. And thanks to the ABB-free@home® app, also with the tip of the finger while travelling. Easier than ever.









${\bf ABB-free@homeTouch}$

Thanks to its two different colours (black and white) and its two different sizes (7" and 4.3"). Offers up to 16 functions, and intuitive operation via tapping or swiping. Easy to set up and even easier to operate – plus making adjustments is a snap.

The modern switch

The easiest operation is the one everyone is used to. And today's wall switch is always in the right place. This is especially so because the wireless version makes additional cabling unnecessary. Switches are the better performers.

REACT

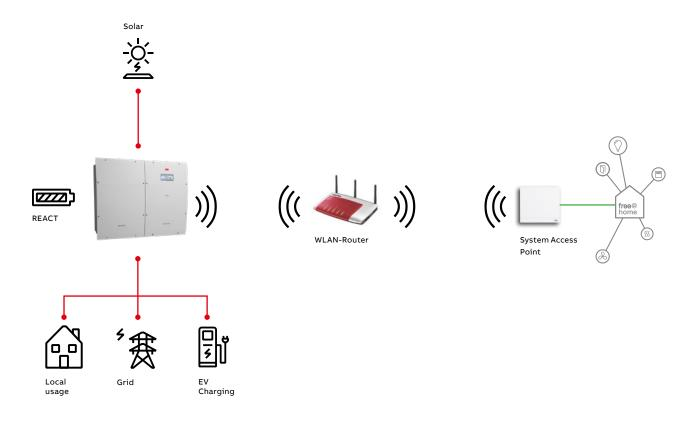
Energy for your home at all times

The REACT system is an intelligent solution for residential photovoltaic systems. The system allows to optimally distribute solar energy towards the appliances in the house, to store it for later use when needed or to feed it into the public network. Efficient and flexible.



REACT

ABB's residential energy storage system REACT with integrated solar inverter, allows home owners to store any excess energy produced by their photovoltaic installation. The energy capacity of the battery can be easily extended up to 12 kWh.





The decision is made by the user

The REACT energy storage system can be integrated into ABB-free@home® via the local WLAN router. This allows the user to make the decision as to whether and when his solar energy is to be used locally, to be stored for later use or fed into the public network. The rules are defined in the free@home actions menu and can be adjusted by the end user at any time.

All data available at all times

All relevant data, such as battery level or the power produced and consumed are displayed on the ABB-free@home® Touch Panels and in the ABB-free@home® app. The load management can also be controlled and monitored via an Internet browser. Profiles can be set up for all connected intelligent devices, which makes it possible to markedly increase one's own consumption in comparison to a standard PV inverter.

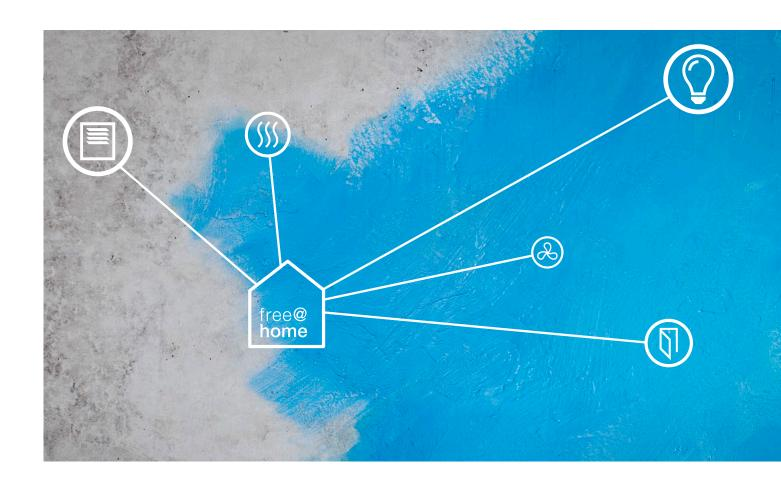




The new freedom

Limitless possibilities

One system, many extensions. Every home can be turned into a Smart Home. With its cabled or wireless sensors, actuators and control elements, ABB-free@home® is comprehensive and practical. Both for new as well as old buildings. Home automation knows no limits.



More now and in the future

ABB-free@home® means more options, fewer limitations and easier operation. Existing systems can be extended at any time, even without brickwork thanks to wireless technology. The new System Access Point processes all data safely and precise. For the residents everything remains pleasantly in-visible; they enjoy a uniformly functioning home automation that fulfils all wishes, even those of tomorrow.

Easy to install and extend

Those who build or renovate their home will appreciate ABB-free@home® as much as the electrician does. Because both use a system that is easy to understand and extremely efficient. If functions and comfort features are to be extended, this is possible at all times without any great effort. Once it is set up by the electrician, users can call up the user interface on the computer or tablet themselves and change the settings.

ADVANTAGES 35

The flexible System Access Point

The nerve centre of the ABB-free@home® system is the System Access Point. It communicates with the components of the system, whether wired or wireless, and is the interface to the home network. The wireless communication is encrypted by the AES 128 standard, making home automation not only easy, but secure.





Open for all connections

The System Access Point allows up to 150 connections, in any combination of all wired, all wireless or a mix of both. If more than 64 wired devices are needed, a second power supply can be easily installed directly in parallel to the first, with no constraints on the minimum cable length required between both supplies.

Mounting possibilities

The design of the System Access Point offers three different mounting versions. Horizontal, on a table top for example, with the rubber feet preventing the device from sliding or from scratching the surface. Hanging on the wall, and here the Access Point is fixed on the supplied mounting plate or on a VDE flushmounted box. Invisible on a DIN rail in the switch cabinet. A corresponding adapter is available as an accessory.

The touch of a finger is sufficient

For the app that is extremely easy to operate

Home automation has never been easier. The ABB-free@home® app is suitable for controlling the entire technology in the networked house. And making adjustments is as simple

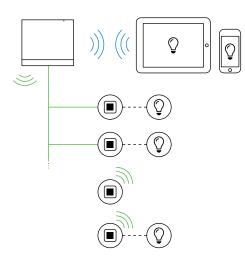


Everything is possible

The unique user interface has been developed especially for ABB-free@home®. It can be used via the Internet browser on a PC or laptop as well as on a smartphone or tablet. An app that adapts the user interface for mobile operation (iOS/Android) has been developed especially for use with smartphones or tablets.



ADVANTAGES 37



Perfectly connected

The System Access Point is connected with different sensors and actuators via the two-wire bus technology or wireless. During commissioning an optional ad hoc connection can be established with the tablet if, for example, no router has yet been installed. Later the System Acess Point and the mobile devices will be integrated into the home network. Global access to the ABB-free@home® system is possible via the MyBuildings portal powered by ABB Ability.



So easy, anyone can do it

Creating scenes

Intuitive operation. The ABB-free@home® app is easy to understand. To start with, all available devices in the rooms are activated in the display, allowing the favourite settings to be made immediately via drag-and-drop.



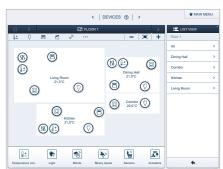
Easy to install – and even easier to operate

The ABB-free@home® app has been optimised for use in daily life. The wizard guides one through the system. The most important functions are clearly marked with self-explanatory icons. It makes no difference whether the components are connected in the two-wire bus or wirelessly. One has control over a uniform system. For maximum security, a personal password can be activated when logging in. This protects the home automation system against unauthorized access and tampering.



The house

First the electrician sets up the floor plan with its floors and rooms.




Assianina

Then the sensors in the app are integrated in the floor plan and assigned in the system.



Combinina

And finally, the elements can be combined according to individual preferences and requirements.



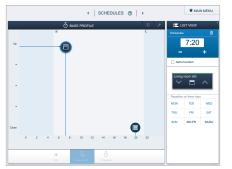
Simple and time-saving

The electrician performs the initial configuration of the system via app. Operation is particularly fast and saves on costly billable hours.



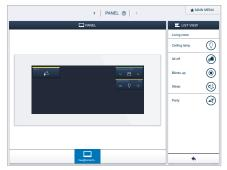
Scene control

The user can easily combine the switches and devices available in each room to create personal scenes. The lighting scene for an evening on the sofa, for example.



Time control

Roller blinds can be automatically moved and lights can be switched at any time or dependent on sunrise or sundown.




Panel setting

The most important functions can be controlled from a central location in the house and easily changed later at any time.

Simply effortless

This saves valuable labour time

Now easier than ever. Only a few components are needed to install ABB-free@home®. For the direct activation of light, the entire system only requires a bus cable, the sensor/actuator unit, a power supply and a System Access Point for programming.



The System Access Point

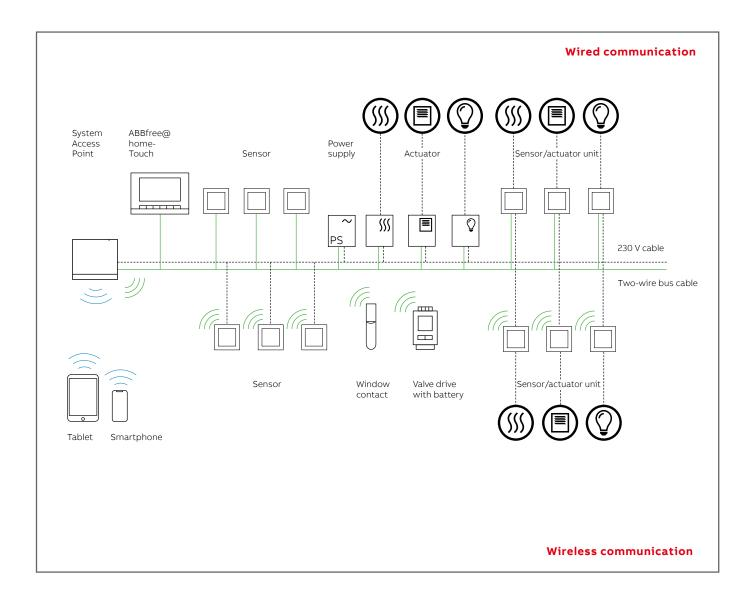
The nerve centre of the ABB-free@home® system is the System Access Point. It provides access for computer, tablet or smartphone via WLAN. This allows the functions of the system to be defined and remotely controlled – even after installation. The System Access Point can also be combined with a network router – via LAN or WLAN. Just connect and you're done. For convenience, the System Access Point creates its own WLAN and the software necessary for project planning and commissioning is already on board. This makes you independent from the structural conditions and no additional software is required. As soon as you are finished with programming you can save the status and restore it again at any time.



The actuators and sensors

Actuators for switching, dimming and control are available for ABB-free@home®. The flush-mounted binary inputs also allow the integration of conventional switches and devices, such as window contacts, for example. Push-buttons, room temperature controllers and movement detectors are available as sensors.

ADVANTAGES 41



Central distribution board with rail-mounting actuator

The installation of central rail-mounting actuators in the consumer unit makes the installation of the sensors even easier – as only the bus line is located in the flushmounted box. With this method, the costs for each channel can be reduced.

Sensor/actuator unit for decentralised control

All in one. With the sensor/actuator unit, both the sensor and actuator are located in a single device to save space. The basic function of the unit is pre-configured, which makes programming the basic function unnecessary – but possible if required. The 230-volt line is wired as usual.



Sensor/actuator unit

The sensor/actuator unit combines a control element and, for example, a switch actuator in the single flush-mounted housing. It is installed in the same way as a flush-mounted switch. The device has already been pre-programmed: this means the light can be switched on directly after installation – without any programming. The sensor/actuator unit can, of course, be freely re-configured via the user interface, just like all other sensors and actuators.

Range





The range

Modularity makes everything possible









System A	ccess F	Point	2.0
----------	---------	-------	-----

Article no.

SAP/S.3

ABB-free@homeTouch 7"

black: DP7-S-625 white: DP7-S-611

Description

For commissioning and remote control of the ABB-free@ home® system. With integrated free@home wireless antenna. With integrated free@home bus connection. Allows the execution of astro and time programs. Commissioning and remote conatrol is executed via web interface or app. No additional commissioning software is required. Easy commissioning with WLAN ad-hoc mode. Connection to the home network via WLAN client mode or via CAT cable.

Indoor video station with 17.8 cm (7") touch display for ABB-free@home® and ABB-Welcome. For the central control of up to 16 configurable functions and display of the video image of an ABB-Welcome outdoor station.

SD card slot for extension of the picture memory. Suitable as room temperature controller extension unit. For surface mounting.

Dimensions
(H×W×D)
Technical data

107 mm × 109 mm × 30 mm

Display elements: LED for status display Nominal voltage: 230 V~ Rated frequency: 50 Hz/60 Hz Protection type of device: IP 20 155mm×218mm×29mm

Display size: 17.8 cm (7")
Display resolution: 800 × 480
Display elements: TFT touch display
Protection type of device: IP 30









ABB-free@homeTouch 4.3"

Article no.

black: DP4-1-625 white: DP4-1-611 Installation box, FM

DP4-F

Temperature sensor

DP4-T-1

Description

For the central control of up to 16 configurable ABB-free @home® functions. For the display of configurable system messages. A configurable primary function can be triggered with a multi-touch gesture. Capacitive touch screen with closed glass surface. With integrated room temperature controller and temperature sensor. In connection with temperature sensor DP4-T-1 the integrated room temperature controller can be fitted with a remote sensor. Suitable as room temperature controller extension unit (up to 8).

For flush-mounted und hollow-wall installation of the ABB-free@homeTouch 4.3" DP4-1-6XX. Windproof.

For use as remote sensor.

Dimensions (H×W×D) 104mmx143mmx53mm

Technical data Display size: 10.9 cm (4.3")
Display resolution: 480 x 854

Mounting height: 8 mm Display elements: 1 LCD display

Bus voltage: 24 V~


Protection class (Device): IP 30

82 mm × 123 mm × 50 mm

Mounting depth: 50 mm

Cable length: 4 m

Line type: H03 VV-F Type: NTC 10 kohm



01 Sensor insert

02 Rocker, 1gang

03 Cover frame, 1/1gang

04 Sensor unit




Color options for rockers*

Color	Code (c)	Color	Code (c)
anthracite	81	ivory white	82
aluminum silver	83	stainless steel	866
antique brass	840	studio white	84
black matt	885	studio white matt	884
grey metallic	803		

Available symbols for rockers

Symb	ol	Code (i)		Code (i)
	No symbol		Scene	S
- .∳	Light	L	Q ± Dimmer	D
\$	Blind	В		



*for ranges carat®, Busch-dynasty®, Busch-axcent®, solo®, pure stainless steel and future® linear

11 1gang rocker, no symbol, color studio white, Article no. SR-1-84

12 1gang rocker, blind symbol, color stainless steel, Article no. SRB-1-866

13 Right 2gang rocker, dimmer symbol, color studio white, Article no. SRD-2-R-84



	Rocker, 1gang
Article no.	SRi-1-c
Description	As cover for ABB-free@home® 1gang switches
Dimensions (H×W×D)	63 mm × 63 mm
Colors (c)	81, 82, 83, 84, 803, 840, 866, 884, 885
Symbols (i)	L, B, S, D



Rocker, 2gang Left: SRi-2-L-c Right: SRi-2-R-c

No icon: SR-2-c (both left/right) Blind icon: SRB-2-c (both left/right)

As cover for ABB-free@home® 2gang switches

63 mm × 63 mm 81, 82, 83, 84, 803, 840, 866, 884, 885 L, S, D



	Cover plate
	For 2 fold left push button with play/pause symbol
	Sonos
Article no.	SRA-2-L-c



Cover plate
For 2 fold right push button with volume symbol
Sonos

SRA-2-R-c

Description	As cover for ABB-free@home® sensor units and sensor/	
	actuator units	
Dimensions (H×W×D)	63 mm × 63 mm	
Colors (c)	81, 82, 83, 84, 803, 840, 866, 884, 885	

As cover for ABB-free@home® sensor units and sensor/actuator units
63 mm × 63 mm
81, 82, 83, 84, 803, 840, 866, 884, 885





	Movement detector
Article no.	MD-F-1.0.1- c

Movement detector/switch actuator, 1gang
riovement detector, switch detadtor, zgang
1464 E 4 4 4

MSA-F-1.1.1-c

Description	For automatic switching of ABB-free@home® actuators dependent on movement and brightness
Dimensions (H×W×D)	71 mm x 71 mm x 30 mm
Colors (c)	81, 82, 83, 84, 803, 840, 866, 884, 885
Technical data	Detection range: frontal 6 m, lateral 3 m Detection angle: 180° Brightness limit value: 1 – 500 lux Protection class of device: IP 20 Mounting depth: 9 mm

For switching 230 V~ devices. Switching function is available pre-configured

71 mm x 71 mm x 53 mm

81, 82, 83, 84, 803, 840, 866, 884, 885 Outputs: 1x normally open contact, potential free Suitable for: resistive, current: 10 A

Rated power: 2300 W Suitable for: capacitive, current: 10 AX Protection class of device: IP 20

Mounting depth: 32 mm



	Cover plate, room thermostat
Article no.	CP-RTC-c
Description	As cover for ABB-free@home® room thermostat RTC-F-1
Dimensions (H×W×D)	63 mm × 63 mm
Colors (c)	81, 82, 83, 84, 803, 840, 866, 884, 885



Cover plate for fan coil controller		
CP-FCC-c		
As cover for ABB-free@home® room thermostat RTC-F-1		
63 mm × 63 mm		
81, 82, 83, 84, 803, 840, 866, 884, 885		



	Sensor/Switch actuator 1/1gang
Article no.	SSA-F-1.1.1
Description	For switching 127 V~/230 V~ devices. With 1 integrated switch actuator. Switching function is available preconfigured. To be used with ABB-free@home® 1gang rockers.
Dimensions (H×W×D)	71 mm x 71 mm x 45 mm
Technical data	Outputs: 1x normally open contact, potential free Suitable for: resistive Rated current: 10 A Rated power: 2300 W Suitable for: capacitive Rated current: 10 AX Protection class of device: IP 20 Mounting depth: 32 mm



Sensor/Switch actua	itor 2/1gang
SSA-F-2.1.1	
switch actuator. Swit	/230 V~ devices. With 1 integrated ching function is available preed with ABB-free@home® 2gang
71 mm x 71 mm x 45 m	m
Outputs: 1x normally	open contact, potential free
Suitable for: resistive	2
Rated current: 10 A	
Rated power: 2300 W	1
Suitable for: capaciti	ve
Rated current: 10 AX	



	Sensor/Switch actuator 2/2gang
Article no.	SSA-F-2.2.1
Description	For switching 127 V~/230 V~ devices with integrated 2gang switch actuator. Switching function is available preconfigured. To be used with ABB-free@home® 2gang rockers.
Dimensions (H×W×D)	71 mm x 71 mm x 45 mm
Technical data	Suitable for: resistive
	Rated current: 6 A
	Rated power: 1380 W
	Suitable for: capacitive
	Rated current: 4 AX
	Rated power: 920 VA
	Suitable for: inductive
	Rated current: 4 AX
	Rated power: 920 VA
	Protection class of device: IP 20
	Mounting depth: 32 mm



Protection class of device: IP 20 Mounting depth: 32 mm

SDA-F-1.1.1	
dimming actuator dimming function	V~ loads. With integrated universal for controlling different lamps. The is available pre-configured. To be used ome® 1gang rockers.
71 mm x 71 mm x 45	5 mm
halogen lamps wit electronic transfo Rated power: 10–1	/ incandescent lamps and low-voltage th conventional transformers or rmers 180 W/VA and energy-saving bulbs D W/VA f device: IP 20



	Sensor/Dim actuator 2/1gang	Sensor/Blind actuator 1/1gang
Article no.	SDA-F-2.1.1	SBA-F-1.1.1
Description	For dimming 230 V~ loads. With integrated universal dimming actuator for controlling different lamps. The dimming function is available pre-configured. To be used with ABB-free@home® 2gang rockers.	For controlling blind and awning motors. With integrated blind actuator. Blind function is available pre-configured. To be used with ABB-free@home® 1gang rockers.
Dimensions (H×W×D)	71 mm x 71 mm x 45 mm	71 mm x 71 mm x 45 mm
Technical data	Outputs: 1 dimming channel Suitable for: 230 V incandescent lamps and low-voltage halogen lamps with conventional transformers or electronic transformer. Rated power: 20 - 180 W/VA Suitable for: LEDi and energy-saving bulbs; typical Rated power: 2 - 80 W/VA Protection class of device: IP 20 Mounting depth: 32 mm	Outputs: 2 Change-over contacts/normally open contact, potential-bound Suitable for: Operation mode Blind Rated current: 4 A Output voltage: 230 V~ Rated power: 920 VA Protection class of device: IP 20 Mounting depth: 32 mm



	Sensor/Blind actuator 2/1gang	Room Thermostat
Article no.	SBA-F-2.1.1	RTC-F-1
Description	For controlling blind and awning motors. With integrated blind actuator. Blind function is available also without prior programming (left sensor channel is pre-configured). To be used with ABB-free@home® 2gang rockers.	Control element with room temperature control function for controlling commercially available actuating drives or analogue actuating drives (continuous controllers). With display of set-value temperature. Only to be used with ABB-free@home® cover plates for room thermostat.
Dimensions (H×W×D)	71 mm x 71 mm x 45 mm	71 mm x 71 mm x 30 mm
Technical data	Outputs: 2 change-over contacts/normally open contact, potential-bound Rated power: 920 VA Rated current: 4 A Suitable for: Operating mode blind Protection class of device: IP 20 Mounting depth: 32 mm	Display elements: LCD Display showing operation modes Protection class of device: IP 20 Mounting depth: 14 mm



	Sensor unit, 1gang	
Article no.	SU-F-1.0.1	
Description	For sending switching, dimming and blind commands to an ABB-free@home® actuator. To be used with ABB-free@home® 1gang rockers.	
Dimensions (H×W×D)	71 mm x 71 mm x 23 mm	
Technical data Control element: Switch contacts top/ bottom Display elements: LED as light for orientation or switching state Protection class of device: IP 20 Mounting depth: 9 mm		



Sensor unit, 2gang

SU-F-2.0.1

For sending switching, dimming and blind commands to an ABB-free@home® actuator. To be used with ABB-free@home® 2gang rockers.

71 mm x 71 mm x 23 mm

Control element: Switch contacts top/ bottom
Display elements: LED as light for orientation or display
of switching state
Protection class of device: IP 20
Mounting depth: 9 mm



	Weather station
Article no.	WS-1
Description	For recording and transmitting of brightness, temperature,
·	wind speed and rain. Weather data can be linked with actuators to automatically control functions. Weather data can be visualized in the free@home web interface and the free@home app. Wind speed measuring range 2 - 30 m/s.
Dimensions	The bus can be connected via enclosed terminal block. 108mmx121mmx227mm
(L×W×D)	
Technical data	Rated voltage: 110 V~ - 230 V~
	Rated frequency: 50 Hz - 60 Hz Bus voltage: 24 V-
	Inputs: 4
	Protection class (Device): IP 44
	Temperature range (Device): -20 °C to 55 °C
	Brightness limit value: 1 Lux - 100000 Lux



	wireless	Wireless
	Sensor unit, 1gang, wireless	Sensor unit, 2gang, wireless
Article no.	SU-F-1.0.1-WL	SU-F-2.0.1-WL
Description	For transmitting switching, push-button, dimming and blind commands to an ABB-free@home® actuator. Communication with the free@home system is carried out wireless. To be used with ABB-free@home® 1gang rockers.	For transmitting switching, push-button, dimming and blind commands to an ABB-free@home® actuator. Communication with the free@home system is carried out wireless. To be used with ABB-free@home® 2gang rockers.
Dimensions (H×W×D)	71 mm x 71 mm x 45 mm	71mmx71mmx45mm
Technical data	Control element: Switch contacts top/ bottom Display elements: LED as light for orientation or display of switching state Protection class of device: IP 20 Mounting depth: 32 mm	Control element: Switch contacts top/ bottom Display elements: LED as light for orientation or display of switching state Protection class of device: IP 20 Mounting depth: 32 mm



	wireless	wireless
	Room thermostat, wireless	Room thermostat/actuator, wireless
Article no.	RTC-F-1-WL	RTC-F-2.1-1-WL
Description	Heating/cooling operation. Communication with the free@home system is carried out wireless. With room temperature controller function.	Control element with room temperature control function for controlling thermoelectric actuating drives in heating/cooling systems or electric floor heating systems. With display of set-value temperature. Only to be used with ABB-free@home® room temperature controller cover plates.
Dimensions (H×W×D)	71 mm x 71 mm x 48 mm	71 mm x 71 mm x 48 mm
Technical data	Control element: Floating rocker for the selection of set values and operating modes Display elements: LCD showing operation modes Rated voltage: 230 V~ Rated frequency: 50 Hz / 60 Hz Protection class (Device): IP 20 Mounting depth: 32 mm	Control element: Floating rocker for the selection of set values and operating modes Display elements: LCD showing operation modes Rated voltage: 230 V~ Rated frequency: 50 Hz / 60 Hz Outputs: 1 Normally open contact, potential-bound Suitable for: ohmic Rated current: 16 A Output voltage: 230 V~ Rated power: 3680 W Protection class (Device): IP 20 Mounting depth: 32 mmMounting depth: 32 mm



	wireless	wireless
	Sensor/Switch actuator 1/1gang, wireless	Sensor/Switch actuator 2/1gang, wireless
Article no.	SSA-F-1.1.1-WL	SSA-F-2.1.1-WL
Description	For switching 230 V~ devices. Communication with the free@home system is carried out wireless. With 1 integrated switch actuator. Switching function is available pre-configured. To be used with ABB-free@home® 1gang rockers.	For switching 127 V~/230 V~ devices. Communication with the free@home system is carried out wireless. With 1 integrated switch actuator. Switching function is available pre-configured. To be used with ABB-free@home® 2gang rockers.
Dimensions (H×W×D)	71 mmx71 mmx45 mm	71 mm x 71 mm x 45 mm
Technical data	Outputs: 1 Normally open contact, potential-bound Suitable for: ohmic Rated current: 10 A Output voltage: 230 V~ Rated power: 2300 W Suitable for: capacitive Rated current: 10 AX Rated power: 2300 VA Suitable for: inductive Rated current: 10 A Rated power: 2300 VA Protection class (Device): IP 20 Mounting depth: 32 mm	Outputs: 1 Normally open contact, potential-bound Suitable for: ohmic Rated current: 10 A Output voltage: 230 V~ Rated power: 2300 W Suitable for: capacitive Rated current: 10 AX Rated power: 2300 VA Suitable for: inductive Rated current: 10 A Rated power: 2300 VA Protection class (Device): IP 20 Mounting depth: 32 mm
	Sensor/Switch actuator 2/2gang, wireless	Movement detector + 1 actuator, wireless
Article no.	SSA-F-2.2.1-WL	MSA-F-1.1.1-c-WL
Description	For switching 230 V~ devices. Communication with the free@home system is carried out wireless. With two 230 V extension unit inputs (On/Off). Switching function is available pre-configured. To be used with ABB-free@home® 2gang rockers.	With select lens for detection with animal access. Communication with the free@home system is carried out wireless. For automatic switching of ABB-free@home® actuators dependent on movement and brightness. Switchoff delay of the actuator can be programmed via the web interface of the System Access Point. For switching 127 V~/230 V~ consumers.
Dimensions (H×W×D)	71mmx71mmx45mm	71 mm x 71 mm x 53 mm
Tarabasta all ala sa	Outputs 2 Normally and a start of a startist bound	Outputs to Namedly and contact actorial free

Technical data Outputs: 2 Normally open contact, potential-bound Suitable for: ohmic Rated current: 5 A Output voltage: 230 V~ Rated power: 1200 W Suitable for: capacitive Rated power: 920 VA Suitable for: inductive Rated power: 800 VA Protection class (Device): IP 20 Mounting depth: 32 mm Colors (c)

Outputs: 1x Normally open contact, potential free Suitable for: ohmic; Rated current: 10 A; Output voltage: 230 V~; Rated power: 2300 W; Suitable for: capacitive; Rated current: 10 AX; Rated power: 2300 VA; Suitable for: inductive; Rated current: 10 AX; Rated power: 2300 VA

Detection range: frontal: 6 m, lateral: 3 m

Detection angle: 180 °

Brightness limit value: 1 Lux - 500 Lux Mounting height: 1.1 m - 1.3 m Protection class of device: IP 20 Mounting depth: 32 mm

Position for installation: vertical

81, 82, 83, 84, 803, 840, 866, 884, 885



	WIICICOO	WIICICOO
	Sensor/Dim actuator 1/1gang, wireless	Sensor/Dim actuator 2/1gang, wireless
Article no.	SDA-F-1.1.1-WL	SDA-F-2.1.1-WL
Description	For dimming 230 V~ loads. Communication with the free@ home system is carried out wireless. With integrated	For controlling LEDs, incandescent lamps, 230 V halogen lamps, low-voltage halogen lamps with conventional or
	universal dimming actuator for controlling different lamps. The dimming function is available pre-configured. To be used with ABB-free@home® 1gang rockers.	electronic transformers, and dimmable energy-saving halogen lamps. Blind function is available pre-configured. Communication with the free@home system is carried out wireless. To be used with ABB-free@home® 1gang rockers.
Dimensions (H×W×D)	71 mm x 71 mm x 45 mm	71 mm x 71 mm x 45 mm
Technical data	Outputs: 1 dimming channel Suitable for: 230 V incandescent lamps and low-voltage halogen lamps with conventional transformers or electronic transformer. Rated power: 20 - 180 W/VA Suitable for: LEDi and energy-saving bulbs; typical Rated power: 2 - 80 W/VA Protection class (Device): IP 20 Mounting depth: 32 mm	Outputs: 1 dimming channel Suitable for: 230 V incandescent lamps and low-voltage halogen lamps with conventional transformers or electronic transformer. Rated power: 20 - 180 W/VA Suitable for: LEDi and energy-saving bulbs; typical Rated power: 2 - 80 W/VA Protection class (Device): IP 20 Mounting depth: 32 mm



	Sensor/Blind actuator 1/1gang, wireless	Sensor/Blind actuator 2/1gang, wireless
Article no.	SBA-F-1.1.1-WL	SBA-F-2.1.1-WL
Description	For controlling blind and awning motors. Communication with the free@home system is carried out wireless. With integrated blind actuator. Blind function is available preconfigured. To be used with ABB-free@home® 1gang rockers.	For controlling blind or awning motors. Communication with the free@home system is carried out wireless. The right sensor channel can be used for programming additional functions. To be used with ABB-free@home® 2gang rockers.
Dimensions (H×W×D)	71 mm x 71 mm x 45 mm	71 mm x 71 mm x 45 mm
Technical data	Outputs: 2 Normally open contact, potential-bound Suitable for: Operation mode Blind Rated current: 4 A Output voltage: 230 V~ Rated power: 920 VA Protection class (Device): IP 20 Mounting depth: 32 mm	Outputs: 2 Normally open contact, potential-bound Suitable for: Operation mode Blind Rated current: 4 A Output voltage: 230 V~ Rated power: 920 VA Protection class (Device): IP 20 Mounting depth: 32 mm







	External Antenna	Basic free@home radiator thermostat, wireless
Article no.	SAP-1-WL	HA-S-1-WL
Description	To be used in combination with System Access Point	For temperature regulation of water-bearing heaters.
	SAP-S-2 and SAP/S.3. Transmits the wireless signal	With integrated temperature sensor, controller and
	outside, in case the internal antenna of the System Access	actuating drive. Local operation for the switchover
	Point is shielded. With magnetic foot.	between comfort mode and Off. No wire laying required.
		Communication with the free@home system is carried out
		wireless. Setpoint adjustment via the free@home app or a free@home extension unit (e.g. XXXXXXX). Integrated
		"Window open" detection or can be linked with WBI-S-X-W
 Dimensions	cable lengths: 1.5 m	63 mm x 48 mm x 84 mm
(H×W×D)	casic lengths. 1.3 m	03 11111 X 40 11111 X 04 11111
Technical data		With lime protection function.
		With frost protection function.
		Noiseless running.
		Installation with sleeve nut M 30 x 1.5.
		Fits many popular valve bases (e.g. Braukmann, Heimeier,
		Honeywell, Junkers, MNG).
		The adapters for Danfoss RAV, Danfoss RA and Danfoss
		RAVL are included in the scope of supply.
		Adapters for additional valves are available as accessories.
		Battery included in scope supply.
		Battery type: 2 x AA Protection class (Device): IP 20
		Protection class (Device): IP 20





	Comfort free@home radiator thermostat, wireless
Article no.	HA-S-2-WL
Description	For temperature regulation of water-bearing heaters. With integrated temperature sensor, controller and actuating drive. Local operation for the switchover between comfort mode and Off. No wire laying required. Communication with the free@home system is carried out wireless. Setpoint adjustment via the free@home app or a free@home extension unit (e.g. XXXXXXX). Integrated "Window open" detection or can be linked with WBI-S-X-WL.
Dimensions (H×W×D)	63 mm x 48 mm x 84 mm
Technical data	With lime protection function. With frost protection function. Noiseless running. Installation with sleeve nut M 30 x 1.5. Fits many popular valve bases (e.g. Braukmann, Heimeier, Honeywell, Junkers, MNG). The adapters for Danfoss RAV, Danfoss RA and Danfoss RAVL are included in the scope of supply. Adapters for additional valves are available as accessories. Battery included in scope supply. Battery type: 2 x AA Protection class (Device): IP 20



٧	alve adapter Herz
A	C-HA-1
Metal adapter for installation radiator thermostat. (HA-S-X-WL). For valve bodies Herz M 28 x 1,5.	
_	
_	

Artic

Description



	Valve adapter Herz	
le no.	AC-HA-1	

Metal adapter for installation radiator thermostat.

(HA-S-X-WL). For valve bodies Herz M 28 x 1,5.



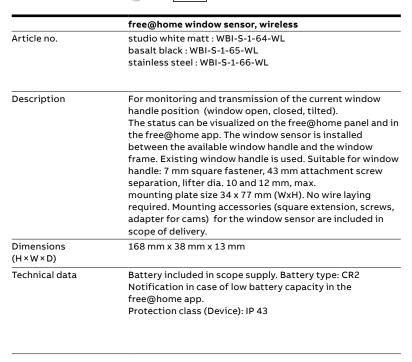
Valve	adapter	Orkli
-------	---------	-------

AC-HA-3

Metal adapter for installation radiator thermostat. (HA-S-X-WL). For valve bodies Orkli M $28 \times 1,0$.









wireless

free@home universal detector, wireless

studio white matt: BI-S-1-64-WL basalt black: BI-S-1-65-WL


For monitoring and transmission of the state (open, closed) of dormer windows, skylights, doors and gates. Additional connection option for an external, potential-free sensor (choice of normally closed or normally open contact). The status can be visualized on the free@home panel and in the free@home app. Isolated evaluation and monitoring of channels. The universal detector and the magnets are fixed with adhesive film or screws. Accessories (adhesive foil, screws, magnet) included in delivery.


118 mm x 30 mm x 22 mm

Protection class (Device): IP 43

Battery type: CR2
Notification in case of low battery capacity in the free@home app.
External sensor max. wire length: 5 m
External sensor terminal connection diameter:
0.14...0.5 mm² (single wire)

Notes







— 06 Zenit NEMA

07 Zenit VDE

Color options for frames and cover plates Zenit

olor	Code (c)	Color	Code (c)
anthracite	AN	white	BL
aluminum silver	OX	white glass	СВ
champagne	CV	black glass	CN
stone slate	PZ	wengue wood	WG
silver	PL		

Available symbols for push buttons

Symbol		Code (i)	Color	Code (i)
	No symbol		Scene	S
~	Light	L	Dimmer	D
	Blind	В		















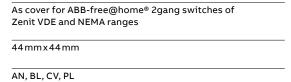


|--|

Article no. SR-2-N2c

Cover plate for 4 fold push buttons incl neutral s	ymbols
SR-4-N2c	

Description	As cover for ABB-free@home® 1gang switches of Zenit VDE and NEMA ranges	
Dimensions (H×W×D)	44mmx44mm	
Colors (c)	AN, BL, CV, PL	







	Icon for Zenit Rockers
Article no.	Icons (white): SBi-N2BL Icons (grey): SBi-N2GR
Description	Interchangeable icons for Zenit rockers, available with several icon designs (i) in 2 colors, grey (GR) and white (BL)
Symbols (i)	L, B, S, D



	Cover Plate for Movement Detector	
Article no	CP-MD-N2c	

Cover Plate for Room	Temperature Controller
CD-DTC-N2c	

Description	As cover for ABB-free@home® movement detector of Zenit VDE and NEMA ranges
Dimensions (H×W×D)	44mmx44mm
Colors (c)	AN, BL, CV, PL

As cover for ABB-free@home® room thermostat RTC-F-1.PB		
44mmx44mm		
AN, BL, CV, PL		





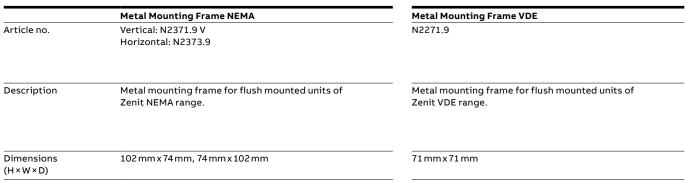
	Rectangular Frame, NEMA	
Article no.	N2372.1c	

Square Frame, VDE		
N2271 c		

Description	As frame for ABB-free@home® sensors and rockers of Zenit NEMA range	
Dimensions (H×W×D)	122 mm x 90 mm	
Colors (c)	AN, OX, CV, PZ, PL, BL, CB, CN, WG	

As frame for ABB-free@home® sensors and rockers of Zenit VDE range		of
90mmx90mm		
AN, OX, BL		







	Metal Mounting Frame VDE
Article no.	N2271.9G
Description	Metal mounting frame with clamps for flush mounted units of Zenit VDE range.
Dimensions (H×W×D)	71 mm x 71 mm



	Sensor/Switch actuator 1/1gang
Article no.	SSA-F-1.1.PB.1



Sensor/Switch actuator 2/1gang

SSA-F-2.1.PB.1

Description For switching 230 V~ devices. With 1 integrated switch actuator. Switching function is available pre-configured.

Use with ABB-free@home® 2 fold push buttons.

For switching 230 V~ devices. With 1 integrated switch actuator. Switching function is available pre-configured. Use with ABB-free@home® 4 fold push buttons.

Dimensions $(H \times W \times D)$ Technical data $44\,\text{mm}\,\text{x}\,44\,\text{mm}\,\text{x}\,40.9\,\text{mm}$

Outputs: 1x normally open contact, potential free

Suitable for: resistive Rated current: 10 A Rated power: 2300 W Suitable for: capacitive Rated current: 10 AX

Protection class of device: IP 20 Mounting depth: 31.5 mm

44 mm x 44 mm x 40.9 mm

Outputs: 1x normally open contact, potential free

Suitable for: resistive Rated current: 10 A Rated power: 2300 W Suitable for: capacitive Rated current: 10 AX

Protection class of device: IP 20 Mounting depth: 31.5 mm



Sensor/Switch actuator 2/2gang

Article no. SSA-F-2.2.PB.1



Sensor/Dim actuator 1/1gang

SDA-F-1.1.PB.1

Description

For switching 230 V~ devices. With 1 integrated switch actuator. Switching function is available pre-configured. Use with ABB-free@home® 4 fold push buttons.

For dimming 230 V~ loads. With integrated universal dimming actuator for controlling different lamps. The

Dimensions $(H \times W \times D)$

44mmx44mmx40.9mm

Technical data Outputs: 2× normally open contact, potential free

Suitable for: resistive Rated current: 10 A Rated power: 2 x 1200 W Suitable for: capacitive Rated current: 10 AX

Protection class of device: IP 20 Mounting depth: 31.5 mm

dimming function is available pre-configured. Use with ABB-free@home® 2 fold push buttons.

44mmx44mmx40.9mm

Outputs: 1x dimming channel

Suitable for: 230 V incandescent lamps and low-voltage halogen lamps with conventional transformers or

electronic transformers Rated power: 10-180 W/VA

Suitable for: LEDi and energy-saving bulbs

Rated power: 2-80 W/VA Protection class of device: IP 20 Mounting depth: 31.5 mm



	Sensor/Dim actuator 2/1gang	Sensor/Blind actuator 1/1gang
Article no.	SDA-F-2.1.PB.1	SBA-F-1.1.PB.1
Description	For dimming 230 V~ loads. With integrated universal dimming actuator for controlling different lamps. The	For controlling blind and awning motors. With integrated blind actuator. Blind function is available pre-configured.
	dimming function is available pre-configured. Use with ABB-free@home® 4 fold push buttons.	To be used with ABB-free@home® 2 fold push buttons.
Dimensions (H×W×D)	44mmx44mmx40.9mm	44 mm x 44 mm x 40.9 mm
Technical data	Outputs: 1x dimming channel	Outputs: 1x Change-over contacts/normally open contact,
	Suitable for: 230 V incandescent lamps and low-voltage	potential-bound
	halogen lamps with conventional transformers or electronic transformers	Rated power: 920 VA Rated current: 4 A
	Rated power: 10–180 W/VA	Suitable for: Operating mode blind
	Suitable for: LEDi and energy-saving bulbs	Protection class of device: IP 20
	Rated power: 2–80 W/VA	Mounting depth: 31.5 mm
	Protection class of device: IP 20	. Tourising depart of the
	Mounting depth: 31.5 mm	



Sensor/Blind actuator 2/1gang Room temperature controller Article no. SBA-F-2.1.PB.1 RTC-F-1.PB Description For controlling blind and awning motors. With integrated Room temperature control function for controlling blind actuator. Blind function is available pre-configured. To commercially available valve drives or analogue valve drives be used with ABB-free@home® 4 fold push buttons. (continuous controllers). With display of set-value temperature. Only to be used with ABB-free@home® Zenit cover plates for room thermostat. Dimensions 44mmx44mmx40.9mm 44 mm x 44 mm x 29.4 mm $(H \times W \times D)$ Technical data $Outputs: 1x\ Change-over\ contacts/normally\ open\ contact,$ Display elements: LCD Display showing operation modes potential-bound Protection class of device: IP 20 Rated power: 920 VA Mounting depth: 17.9 mm Rated current: 4 A Suitable for: Operating mode blind Protection class of device: IP 20 Mounting depth: 31.5 mm



Article

	B C C C C C C C C C C C C C C C C C C C	ALE SIFFARES	
	Room temperature controller	Sensor un	
no.	RTC-F-2.1-1.PB-WL	SU-F-1.0.F	



Sensor unit 1gang	
SU-F-1 0 PB 1	

Description	Room temperature control function for controlling commercially available valve drives or analogue valve drives (continuous controllers). With display of set-value temperature. Only to be used with ABB-free@home® Zenit cover plates for room thermostat.
Dimensions (H×W×D)	44mmx44mmx29.4mm
Technical data	Display elements: LCD Display showing operation modes Protection class of device: IP 20 Mounting depth: 17.9 mm

For sending switching, dimming and blind commands to an ABB-free@home® actuator. To be used with ABB-free@ home® 2 fold push buttons.

44mmx44mmx23.5mm

Control element: Switch contacts top/ bottom Display elements: LED as light for orientation or display of $% \left\{ 1,2,\ldots ,n\right\}$ switching state Protection class of device: IP 20 Mounting depth: 14.1 mm





	Sensor unit 2gang	Movement detector + 1 actuator
Article no.	SU-F-2.0.PB.1	MSA-F-1.1.PB.1
Description	For sending switching, dimming and blind commands to an ABB-free@home® actuator. To be used with ABB-free@home® 4 fold push buttons.	With select lens for detection with animal access. Including an integrated actuator for switching 230 V~ devices. To be used with ABB-free@home® Zenit cover plates for movement detector.
Dimensions (H×W×D)	44mmx44mmx23.5mm	44 mm x 44 mm x 47 mm
Technical data	Control element: Switch contacts top/ bottom Display elements: LED as light for orientation or display of switching state Protection class of device: IP 20 Mounting depth: 14.1 mm	Outputs: 1× normally open contact, potential free Suitable for: resistive Rated current: 10 A Rated power: 2300 W Suitable for: capacitive Rated current: 10 AX Detection range: frontal 6m, lateral 3 m Detection angle: 180° Brightness limit value: 1 – 500 lux Protection class of device: IP 20 Mounting depth: 31.5 mm



Article no. MD-F-1.0.PB.1 Description With select lens for detection with animal access. For automatic switching of ABB-free@home® actuators dependent on movement and brightness. To be used with ABB-free@home® Zenit cover plates for movement detector. Dimensions (H×W×D) Technical data Detection range: frontal 6m, lateral 3m Detection angle: 180° Brightness limit value: 1 – 500 lux Protection class of device: IP 20 Mounting depth: 14.1 mm		Movement detector
automatic switching of ABB-free@home® actuators dependent on movement and brightness. To be used with ABB-free@home® Zenit cover plates for movement detector. Dimensions (H×W×D) Technical data Detection range: frontal 6 m, lateral 3 m Detection angle: 180° Brightness limit value: 1 – 500 lux Protection class of device: IP 20	Article no.	MD-F-1.0.PB.1
dependent on movement and brightness. To be used with ABB-free@home® Zenit cover plates for movement detector. Dimensions (H×W×D) Technical data Detection range: frontal 6 m, lateral 3 m Detection angle: 180° Brightness limit value: 1 – 500 lux Protection class of device: IP 20	Description	With select lens for detection with animal access. For
(H×W×D) Technical data Detection range: frontal 6 m, lateral 3 m Detection angle: 180° Brightness limit value: 1 – 500 lux Protection class of device: IP 20		dependent on movement and brightness. To be used with ABB-free@home® Zenit cover plates for movement
Detection angle: 180° Brightness limit value: 1 – 500 lux Protection class of device: IP 20	2	44 mm x 44 mm x 29.6 mm
Brightness limit value: 1 – 500 lux Protection class of device: IP 20	Technical data	•
Protection class of device: IP 20		<u> </u>
		<u> </u>
Mounting depth: 14.1 mm		
<u> </u>		Mounting depth: 14.1 mm



Suitable for: capacitive Rated current: 10 AX

Mounting depth: $31.5\,\text{mm}$

Protection class of device: IP 20

Article no.

Description

Dimensions

 $(H \times W \times D)$ Technical data

wireless	wireless
Sensor/Switch actuator 1/1gang, wireless	Sensor/Switch actuator 2/1gang, wireless
SSA-F-1.1.PB.1-WL	SSA-F-2.1.PB.1-WL
For switching 230 V~ devices. With integrated actuator. Switching function is available pre-configured. To be used with ABB-free@home® Zenit cover plates for 2 fold push buttons.	For switching 230 V~ devices. With integrated actuator. Switching function is available pre-configured. To be used with ABB-free@home® Zenit cover plates for 4 fold push buttons.
44mmx44mmx40.9mm	44 mm x 44 mm x 40.9 mm
Outputs: 1× normally open contact, potential free	Outputs: 1× normally open contact, potential free
Suitable for: resistive	Suitable for: resistive
Rated current: 10 A	Rated current: 10 A
Rated power: 2300 W	Rated power: 2300 W

Suitable for: capacitive

Mounting depth: $31.5\,\text{mm}$

Protection class of device: IP 20

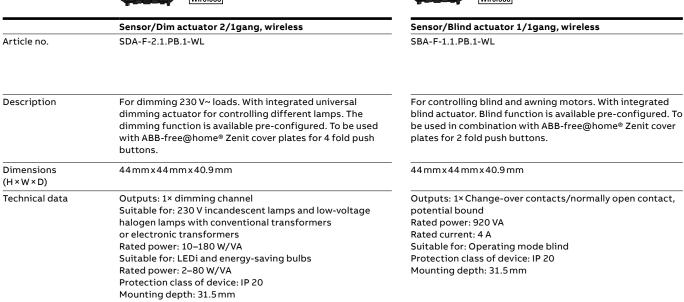
Rated current: 10 AX



	Sensor/Switch actuator 2/2gang, wireless	Sensor/Dim actuator 1/1gang, wireless
Article no.	SSA-F-2.2.PB.1-WL	SDA-F-1.1.PB.1-WL
Description	For switching 230 V~ devices. With integrated actuator. Switching function is available pre-configured. To be	For dimming 230 V~ loads. With integrated universal dimming actuator for controlling different lamps. The
	used with ABB-free@home® Zenit cover plates for 4 fold push buttons.	dimming function is available pre-configured. To be used with ABB-free@home® Zenit cover plates for 2 fold push buttons.
Dimensions (H×W×D)	44mmx44mmx40.9mm	44mmx44mmx40.9mm
Technical data	Outputs: 2× normally open contact, potential free	Outputs: 1× dimming channel
	Suitable for: resistive	Suitable for: 230 V incandescent lamps and low-voltage
	Rated current: 10 A	halogen lamps with conventional transformers
	Rated power: 2 x 1200 W	or electronic transformers
	Suitable for: capacitive	Rated power: 10–180 W/VA
	Rated current: 10 AX	Suitable for: LEDi and energy-saving bulbs
	Protection class of device: IP 20	Rated power: 2–80 W/VA
	Mounting depth: 31.5 mm	Protection class of device: IP 20
		Mounting depth: 31.5 mm











	Sensor/Blind actuator 2/1gang, wireless	Room Thermostat, wireless
Article no.	SBA-F-2.1.PB.1-WL	RTC-F-1.PB-WL
Description	For controlling blind and awning motors. With integrated blind actuator. Blind function is available pre-configured. To be used with ABB-free@home® Zenit cover plates for 4 fold push buttons.	Room temperature control function for controlling commercially available valve drives or analogue valve drives (continuous controllers) in connection with HA-M-0.6.1, HA-M-0.12.1, FCA-M-2.3.1. With display of set-value temperature. To be used with ABB-free@home® Zenit cover plates for room temperature controller.
Dimensions (H×W×D)	44mmx44mmx40.9mm	44 mm x 44 mm x 29.4 mm
Technical data	Outputs: 1× Change-over contacts/normally open contact, potential-bound Rated power: 920 VA Rated current: 4 A Suitable for: Operating mode blind Protection class of device: IP 20 Mounting depth: 31.5 mm	Display elements: LCD Display showing operation modes Protection class of device: IP 20 Mounting depth: 17.9 mm





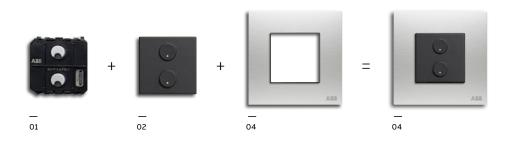
	Room Thermostat, wireless	Sensor unit 1gang, wireless
Article no.	RTC-F-2.1-1.PB-WL	SU-F-1.0.PB.1-WL
Description	Room temperature control function for controlling	For sending switching, dimming and blind command to an
·	commercially available valve drives or analogue valve drives	ABB-free@home® actuator.
	(continuous controllers) in connection with HA-M-0.6.1,	To be used with ABB-free@home® Zenit cover plates for
	HA-M-0.12.1, FCA-M-2.3.1. With display of set-value	2 fold push buttons.
	temperature. To be used with ABB-free@home® Zenit cover plates for room temperature controller.	
Dimensions	44 mm x 44 mm x 29.4 mm	44 mm x 44 mm x 23.5 mm
(H×W×D)	4411111 X 4411111 X E3.4111111	4411111 X 4411111 X E3.311111
Technical data	Display elements: LCD Display showing operation modes	Control element: Switch contacts top/bottom
	Protection class of device: IP 20	Display elements: LED for orientation or switch state
	Mounting depth: 17.9 mm	display
		Protection class of device: IP 20
		Mounting depth: 14.1 mm





	Sensor unit 2gang, wireless	Movement detector + 1 actuator, wireless
Article no.	SU-F-2.0.PB.1-WL	MSA-F-1.1.1-WL
Description	For sending switching, dimming and blind command to an ABB-free@home® actuator.	With select lens for detection with animal access. Including an integrated actuator for switching 230 V~ devices. To be
	To be used with ABB-free@home® Zenit cover plates for 4 fold push buttons.	used with ABB-free@home® Zenit cover plates for movement detector.
Dimensions (H×W×D)	44 mm x 44 mm x 23.5 mm	44 mm x 44 mm x 47 mm
Technical data	Control element: Switch contacts top/bottom Display elements: LED for orientation or switch state display Protection class of device: IP 20 Mounting depth: 14.1 mm	Outputs: 1× normally open contact, potential free Suitable for: resistive Rated current: 10 A Rated power: 2300 W Suitable for: capacitive Rated current: 10 AX Detection range: frontal 6m, lateral 3 m Detection angle: 180° Brightness limit value: 1 – 500 lux Protection class of device: IP 20 Mounting depth: 31.5 mm

wireless



01 Switch actuator

02 Rocker, 2 fold push buttons

03 Frame

04 ABB-free@home® Switch Sensor 1/2gang KNX





06





05 ABB-free@home® 1/2gang switches

06 ABB-free@home® Room temperature controller

07 ABB-free@home® Movement detector

08 ABB-free@home® 2/4gang switches

Color options for frames and cover plates Millenium

Color		Code (c)	Color		Code (c)
	anthracite	AN		matt gold	MG
	antique gold	AG		silk black	SB
	brushed stainless steel	ST			

Available symbols for push buttons

Symbol		Code (i)	Color		Code (i)
	No symbol			Scene	S
\$	Light	L	4	Dimmer	D
=	Blind	В			



Cover plate for 2 fold push buttons incl neutral symbols

SR-2-AMAN

Article no.

Article no.



Cover plate for 4 fold push buttons incl neutral symbols

SR-4-AMAN

Description As cover for ABB-free@home® 1/2gang switches of Millenium Range.

Dimensions 44mmx44mm (H×W×D)

As cover for ABB-free@home® 2/4gang switches of Millenium Range.

44 mm x 44 mm



Cover Plate for Movement Detector

CP-MD-AMAN



Cover Plate for Room Temperature Controller

CP-RTC-AMAN

Description As cover for ABB-free@home® movement detector of Millenium Range.

Dimensions 44mm×44mm
(H×W×D)

As cover for ABB-free@home® room thermostat RTC-F-1.PB.

44 mm x 44 mm



Square Frame, Millenium

Article no. AMD5144-c







Icon for Millenium Rockers

SBi-AMAN

Description As frame for ABB-free@home® sensors and rockers of

Millenium Range, includes mounting frame: AMD5053.

Dimensions (H×W×D)

Colors (c) AG, MG, SB, ST

Symbols (i)

Interchangeable icons for Millenium rockers, available with several icon design options (i) in color anthracite.

AN

L, , S, D



	Sensor/Switch actuator 1/1gang	Sensor/Switch actuator 2/1gang
Article no.	SSA-F-1.1.PB.1	SSA-F-2.1.PB.1
	For switching 230 V~ devices. With 1 integrated switch	For switching 230 V~ devices. With 1 integrated switch
Description	actuator. Switching function is available pre-configured. Use with ABB-free@home® 2 fold push buttons.	actuator. Switching function is available pre-configured. Use with ABB-free@home® 4 fold push buttons.
Dimensions (H×W×D)	44mmx44mmx40.9mm	44mmx44mmx40.9mm
Technical data	Outputs: 1x normally open contact, potential free	Outputs: 1x normally open contact, potential free
	Suitable for: resistive	Suitable for: resistive
	Rated current: 10 A	Rated current: 10 A
	Rated power: 2300 W	Rated power: 2300 W
	Suitable for: capacitive	Suitable for: capacitive
	Rated current: 10 AX	Rated current: 10 AX

Protection class of device: IP 20 $\,$

Mounting depth: 31.5 mm



Protection class of device: IP 20

Mounting depth: 31.5 mm

Sensor/Switch actuator 2/2gang Sensor/Dim actuator 1/1gang Article no. SSA-F-2.2.PB.1 SDA-F-1.1.PB.1 Description For switching 230 V~ devices. With 1 integrated switch For dimming 230 V~ loads. With integrated universal actuator. Switching function is available pre-configured. dimming actuator for controlling different lamps. The Use with ABB-free@home® 4 fold push buttons. dimming function is available pre-configured. Use with ABB-free@home® 2 fold push buttons. Dimensions 44mmx44mmx40.9mm 44mmx44mmx40.9mm $(H \times W \times D)$ Technical data Outputs: 2× normally open contact, potential free Outputs: 1x dimming channel Suitable for: resistive Suitable for: 230 V incandescent lamps and low-voltage halogen lamps with conventional transformers or electronic Rated current: 10 A transformers Rated power: 2 x 1200 W Rated power: 10–180 W/VA Suitable for: capacitive Rated current: 10 AX Suitable for: LEDi and energy-saving bulbs Protection class of device: IP 20 Rated power: 2-80 W/VA Mounting depth: 31.5 mm Protection class of device: IP 20 Mounting depth: 31.5 mm

Suitable for: Operating mode blind

Protection class of device: IP 20 Mounting depth: 31.5 mm



	Sensor/Dim actuator 2/1gang	Sensor/Blind actuator 1/1gang
Article no.	SDA-F-2.1.PB.1	SBA-F-1.1.PB.1
Description	For dimming 230 V~ loads. With integrated universal dimming actuator for controlling different lamps. The dimming function is available pre-configured. Use with	For controlling blind and awning motors. With integrated blind actuator. Blind function is available pre-configured. To be used with ABB-free@home® 2 fold push buttons.
Dimensions	ABB-free@home® 4 fold push buttons. 44mmx44mmx40.9mm	44 mmx 44 mmx 40.9 mm
(H×W×D) Technical data	Outputs: 1x dimming channel Suitable for: 230 V incandescent lamps and low-voltage halogen lamps with conventional transformers or electronic transformers	Outputs: 1x Change-over contacts/normally open contact, potential-bound Rated power: 920 VA Rated current: 4 A



Rated power: 10-180 W/VA

Protection class of device: IP 20 Mounting depth: 31.5 mm

Suitable for: LEDi and energy-saving bulbs Rated power: 2–80 W/VA

	Sensor/Blind actuator 2/1gang	Room Temperature Controller
Article no.	SBA-F-2.1.PB.1	RTC-F-1.PB
Description	For controlling blind and awning motors. With integrated blind actuator. Blind function is available pre-configured. To be used with ABB-free@home® 4 fold push buttons.	Room temperature control function for controlling commercially available valve drives or analogue valve drives (continuous controllers). With display of set-value temperature. Only to be used with ABB-free@home® Zenit cover plates for room thermostat.
Dimensions (H×W×D)	44mmx44mmx40.9mm	44mmx44mmx29.4mm
Technical data	Outputs: 1x Change-over contacts/normally open contact, potential-bound Rated power: 920 VA Rated current: 4 A Suitable for: Operating mode blind Protection class of device: IP 20 Mounting depth: 31.5 mm	Display elements: LCD Display showing operation modes Protection class of device: IP 20 Mounting depth: 17.9 mm

Dimensions

(H×W×D) Technical data



	Room temperature controller	Sensor unit 1gang	
Article no.	RTC-F-2.1-1.PB-WL	SU-F-1.0.PB.1	
Description	Room temperature control function for controlling commercially available valve drives or analogue valve drives (continuous controllers). With display of set-value	For sending switching ABB-free@home® actu home® 2 fold push but	

temperature. Only to be used with ABB-free@home® Zenit

Display elements: LCD Display showing operation modes

cover plates for room thermostat.

Protection class of device: IP 20

44mmx44mmx29.4mm

Mounting depth: 17.9 mm

For sending switching, dimming and blind commands to an ABB-free@home® actuator. To be used with ABB-free@nome® 2 fold push buttons.

44mmx44mmx23.5mm

Control element: Switch contacts top/ bottom
Display elements: LED as light for orientation or display of
switching state
Protection class of device: IP 20
Mounting depth: 14.1 mm



	Sensor unit 2gang	
Article no.	SU-F-2.0.PB.1	
Description	For sending switching, dimming and blind commands to an ABB-free@home® actuator. To be used with ABB-free@home® 4 fold push buttons.	
Dimensions (H×W×D)	44mmx44mmx23.5mm	
Technical data	Control element: Switch contacts top/ bottom Display elements: LED as light for orientation or display of switching state Protection class of device: IP 20 Mounting depth: 14.1 mm	



MSA-F-1.1.PB.1

Movement detector + 1 actuator

Protection class of device: IP 20 Mounting depth: 31.5 mm

With select lens for detection with animal access. Including an integrated actuator for switching 230 V~ devices. To be used with ABB-free@home® Zenit cover plates for movement detector. 44 mm x 44 mm x 47 mm Outputs: 1× normally open contact, potential free Suitable for: resistive Rated current: 10 A Rated power: 2300 W Suitable for: capacitive Rated current: 10 AX Detection range: frontal 6 m, lateral 3 m Detection angle: 180° Brightness limit value: 1 – 500 lux



Movement detector
MD-F-1.0.PB.1
With select lens for detection with animal access. For automatic switching of ABB-free@home® actuators dependent on movement and brightness. To be used with ABB-free@home® Zenit cover plates for movement
detector. 44 mm x 44 mm x 29 6 mm
4411111 X 4411111 X 25.011111
Detection range: frontal 6m, lateral 3m Detection angle: 180° Brightness limit value: 1 – 500 lux Protection class of device: IP 20 Mounting depth: 14.1 mm
Protection class of device: IP 20

Article no.

Description

Dimensions

(H×W×D) Technical data



SSA-F-1.1.PB.1-WL

44mmx44mmx40.9mm

Suitable for: resistive Rated current: 10 A

Rated power: 2300 W

Rated current: 10 AX

Suitable for: capacitive

Mounting depth: 31.5 mm

Protection class of device: IP 20

buttons.



Sensor/Switch actuator 1/1gang, wireless

For switching 230 V~ devices. With integrated actuator. Switching function is available pre-configured. To be used with ABB-free@home® Zenit cover plates for 2 fold push

Outputs: 1× normally open contact, potential free



Sensor/Switch actuator 2/1gang, wireless		
SSA-F-2.1.PB.1-	WL	
For switching 2	30 V~ devices. With integrated actuator.	
	tion is available pre-configured. To be used phome® Zenit cover plates for 4 fold push	
buttons.		
44 mm x 44 mm	x 40.9 mm	
•	mally open contact, potential free	
Suitable for: res		
Rated current: 1	LO A	







Rated power: 2300 W

Rated current: 10 AX

Suitable for: capacitive

Mounting depth: 31.5 mm

Protection class of device: IP 20

	Sensor/Switch actuator 2/2gang, wireless	Sensor/Dim actuator 1/1gang, wireless
Article no.	SSA-F-2.2.PB.1-WL	SDA-F-1.1.PB.1-WL
Description	For switching 230 V~ devices. With integrated actuator. Switching function is available pre-configured. To be	For dimming 230 V~ loads. With integrated universal dimming actuator for controlling different lamps. The
	used with ABB-free@home® Zenit cover plates for 4 fold push buttons.	dimming function is available pre-configured. To be used with ABB-free@home® Zenit cover plates for 2 fold push buttons.
Dimensions (H×W×D)	44mmx44mmx40.9mm	44mmx44mmx40.9mm
Technical data	Outputs: 2× normally open contact, potential free	Outputs: 1× dimming channel
	Suitable for: resistive	Suitable for: 230 V incandescent lamps and low-voltage
	Rated current: 10 A	halogen lamps with conventional transformers
	Rated power: 2 x 1200 W	or electronic transformers
	Suitable for: capacitive	Rated power: 10–180 W/VA
	Rated current: 10 AX	Suitable for: LEDi and energy-saving bulbs
	Protection class of device: IP 20	Rated power: 2–80 W/VA
	Mounting depth: 31.5 mm	Protection class of device: IP 20
		Mounting depth: 31.5 mm





	Sensor/Dim actuator 2/1gang, wireless	Sensor/Blind actuator 1/1gang, wireless	
Article no.	SDA-F-2.1.PB.1-WL	SBA-F-1.1.PB.1-WL	
Description	For dimming 230 V~ loads. With integrated universal dimming actuator for controlling different lamps. The dimming function is available pre-configured. To be used with ABB-free@home® Zenit cover plates for 4 fold push buttons.	For controlling blind and awning motors. With integrated blind actuator. Blind function is available pre-configured. To be used in combination with ABB-free@home® Zenit cover plates for 2 fold push buttons.	
Dimensions (H×W×D)	44mmx44mmx40.9mm	44 mm x 44 mm x 40.9 mm	
Technical data	Outputs: 1× dimming channel Suitable for: 230 V incandescent lamps and low-voltage halogen lamps with conventional transformers or electronic transformers Rated power: 10–180 W/VA Suitable for: LEDi and energy-saving bulbs Rated power: 2–80 W/VA Protection class of device: IP 20 Mounting depth: 31.5 mm	Outputs: 1× Change-over contacts/normally open contact potential bound Rated power: 920 VA Rated current: 4 A Suitable for: Operating mode blind Protection class of device: IP 20 Mounting depth: 31.5 mm	

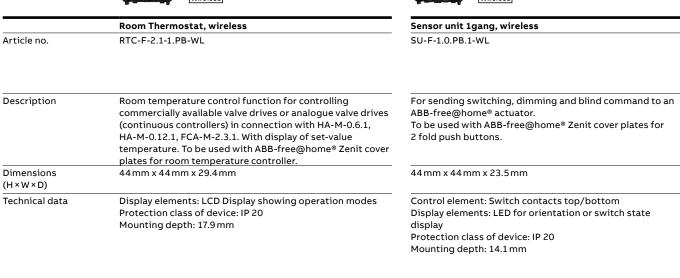




	Sensor/Blind actuator 2/1gang, wireless	Room Thermostat, wireless
Article no.	SBA-F-2.1.PB.1-WL	RTC-F-1.PB-WL
Description	For controlling blind and awning motors. With integrated blind actuator. Blind function is available pre-configured. To be used with ABB-free@home® Zenit cover plates for 4 fold push buttons.	Room temperature control function for controlling commercially available valve drives or analogue valve drives (continuous controllers) in connection with HA-M-0.6.1, HA-M-0.12.1, FCA-M-2.3.1. With display of set-value temperature. To be used with ABB-free@home® Zenit cover plates for room temperature controller.
Dimensions (H×W×D)	44mmx44mmx40.9mm	44 mm x 44 mm x 29.4 mm
Technical data	Outputs: 1× Change-over contacts/normally open contact, potential-bound Rated power: 920 VA Rated current: 4 A Suitable for: Operating mode blind Protection class of device: IP 20 Mounting depth: 31.5 mm	Display elements: LCD Display showing operation modes Protection class of device: IP 20 Mounting depth: 17.9 mm








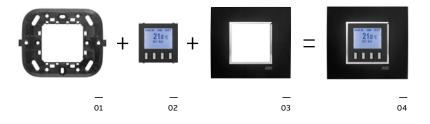




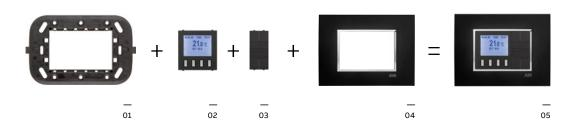
	wireless	Wireless
	Sensor unit 2gang, wireless	Movement detector + 1 actuator, wireless
Article no.	SU-F-2.0.PB.1-WL	MSA-F-1.1.1-WL
Description	For sending switching, dimming and blind command to an	With select lens for detection with animal access. Including
·	ABB-free@home® actuator. To be used with ABB-free@home® Zenit cover plates for 4 fold push buttons.	an integrated actuator for switching 230 V~ devices. To be used with ABB-free@home® Zenit cover plates for movement detector.
Dimensions (H×W×D)	44 mm x 44 mm x 23.5 mm	44 mm x 44 mm x 47 mm
Technical data	Control element: Switch contacts top/bottom	Outputs: 1× normally open contact, potential free
	Display elements: LED for orientation or switch state display	Suitable for: resistive Rated current: 10 A
	Protection class of device: IP 20	Rated power: 2300 W
	Mounting depth: 14.1 mm	Suitable for: capacitive
		Rated current: 10 AX
		Detection range: frontal 6 m, lateral 3 m
		Detection angle: 180°
		Brightness limit value: 1 – 500 lux
		Protection class of device: IP 20
		Mounting depth: 31.5 mm

Notes





01 2 modules Mylos mounting grid 02 2 modules Mylos free@home device 03 2 modules Mylos frame 04 ABB-free@home® RTC Unit - Mylos



01 3 modules Mylos mounting grid 02 2 modules Mylos free@home device 1 module Mylos free@home device

3 modules Mylos frame

05

ABB-free@home®

RTC and actuator unit - Mylos

Color options	for	key	covers
Mylos			

Color	Code (c)	Color	Code (c)
black	S	white	С

Avaliable symbols for key covers

1 module key cover with customization labels





2 modules key covers









Article no.

Input module, 1 rocker switch, 1 module

2CSYE1012 c



2 binary inputs module, 1 rocker switch

2CSYE1002 c

Description	1 module, 1 rocker switch device used as an input channel in ABB-free@home® system. Equipped with programming button for the identification. Flush-mounted installation. Customization labels are available as separate articles 2CSYE1502C and 2CSYE1502S.
Dimensions (H×W×D)	22 mm × 45 mm
Colors (c)	C,S

2 modules device equipped with:1 rocker switch that can be used as the input channel; 2 input channels that can be used to interface binary inputs to ABB-free@home® system. LEDs for the functional signaling of the load to which the rocker switch is connected. Flush-mounted installation.

44 mm × 45 mm

C,S





2CSYE1101 c

2 binary inputs module, 2 rocker switches

Article no. 2CSYE1003 c 16A relay actuator

Colors (c)	C,S
Dimensions (H×W×D)	44 mm × 45 mm
Description	2 modules device equipped with:2 rocker switches that can be used as the input channels; 2 input channels that can be used to interface binary inputs to ABB-free@home® system. LEDs for the functional signaling of the load to which the rocker switches are connected. Flush-mounted installation.

2 modules device with 1 16A relay. Equipped with programming button for identification and LED for $functional\ signaling.\ Flush-mounted\ installation.$

44 mm × 45 mm

C,S



	OFFICEN	ONGEN
100	OFF	ON
	oğt.	8
	10	Ý
	9	8

16A relay actuator, 1 rocker switch

Article no. 2CSYE1102 c 16A relay actuator, 2 rocker switches

2CSYE1103 c

Description

2 modules device with 1 16A relay with rocker switch (pre-programmed linkage). Equipped with LED for load $functional\ signaling.\ Flush-mounted\ installation.$

2 modules device equipped with:1 16A relay with rocker switch (pre-programmed linkage with the opportunity to invert the button to be associated); 1 rocker switch to be used as input channel. Equipped with LED for functional signaling of the loads the channels are associated with. Flush-mounted installation.

Dimensions (H×W×D)	44 mm × 45 mm
Colors (c)	C,S

44 mm × 45 mm C,S

Colors (c)





Actuator, 2 8A relays, 2 rocker switches

Article no. 2CSYE1106 c



Blind actuator

2CSYE1104 c

Description

2 modules device with 2 8A relays with rocker switches (the pre-programmed linkage cannot be changed).
Equipped with LED for load functional signaling. Flush-mounted installation.

Dimensions
(H×W×D)

2 modules device equipped with blind control actuator. Equipped with LED for functional signaling. Flush-mounted installation.

44 mm × 45 mm

C,S



C,S

Blind actuator, 1 rocker switch

Article no. 2CSYE1105 c



350W dimmer with rocker switch

2CSYE1205 c

Description

2 modules device equipped with blind control actuator and rocker switch. Equipped with LED for functional signaling. Flush-mounted installation.

Dimensions
(H×W×D)

Colors (c)

C,S

2 modules device with 350W dimmer and rocker switch (preprogrammed linkage). Suitable for inductive and capacitive load with automatic recognition. Equipped with LED for load functional signaling. Flush-mounted installation.

44 mm × 45 mm

C,S



C,S

Reg1/10V dimmer with rocker switch

2 modules device equipped with 1/10V dimmer with rocker

Article no. 2CSYE1206 c

Description

Colors (c)



Thermostat

2CSYE1202 c

	switch (pre-programmed linkage). Suitable for loads with ballast adjustment. Equipped with LED for load functional signaling. Flush-mounted installation.
Dimensions (H×W×D)	44 mm × 45 mm

2 modules thermostat with display. 4 operating modes, centralized management via touch panel or remotely. Flushmounted installation.

NOTE: To be linked to the 8A thermostat ralay actuator (2CSYE1107C S) or to the 6/12-channel heating actuators (2CSYF1431M or 2CSYF1432M)



	8A heating relay actuator module
Article no.	2CSYE1107 c
Description	1 module device with 1 8A relay. To be used as an output channel or as an actuator for thermoregulation. Equipped with programming button for the identification. Flush-mounted installation.
Dimensions (H×W×D)	22 mm×45 mm
Colors (c)	C,S



1 module key covers

2CSYE1501 c

1 module key covers, customizable with labels available as separate articles 2CSYE1502C and 2CSYE1502S

22 mm × 45 mm C,S



Article no.

Customization labels	
2CSVF1502 c	



2 modules key cover

2CSYE1503 c

Description Customization lables for 1 module key covers Dimensions $(H \times W \times D)$ Colors (c) C,S

2 modules key cover without symbols

44 mm × 45 mm C,S



	2 modules key cover with blind symbol	2 modules key cover with
Article no.	2CSYE1504 c	2CSYE1505 c
Description	2 modules key cover with blind symbol	2 modules key cover with



th dimmer symbol

h dimmer symbol

Dimensions (H×W×D)	44 mm × 45 mm	44 mm×45 mm	
Colors (c)	C,S	C,S	



Binary input 2gang

Article no. BI-F-2.0.1



Binary input 4gang

BI-F-4.0.1

Description

Conventional push-buttons or auxiliary contacts can be connected to 2 channels. The information of the contact enquiry can be used for activating ABB-free@home® actuators or for recording status information. The contact polling voltage is made available from the binary input itself. Extension of the connecting cables possible by a maximum of 10 m. Flush-mounted device for installation in a 60 mm device box or distribution box.

Conventional push-buttons or auxiliary contacts can be connected to 4 channels. The information of the contact enquiry can be used for activating ABB-free@home® actuators or for recording status information. The contact polling voltage is made available from the binary input itself. Extension of the connecting cables possible by a maximum of 10 m. Flush-mounted device for installation in a 60 mm device box or distribution box.

Dimensions (H×W×D)

39 mm × 40 mm × 12 mm

Technical data

Inputs: 2

Polling voltage: 20 V-

Protection type of device: IP 20

39 mm × 40 mm × 12 mm

Inputs: 4

Polling voltage: 20 V-

Protection type of device: IP 20



Fan coil actuator, MDRC

Article no. FCA-M-2.3.1



Power supply

PS-M-64.1.1

Description

For controlling blower convectors. Supports 2-pipe and 4-pipe system for heating and cooling. The fan speed levels can be switched using a changeover or step switch function. Three contacts for switching a three-stage fan. Two contacts for activating the heating and cooling valves. With two binary inputs for connecting dewpoint and condensation contacts. The scanning voltage is provided by the device. The bus connection is provided via the enclosed bus terminal.

Power supply with integrated choke. Fast diagnosis due to LED display for operational readiness and errors.

Dimensions (H×W×D)

Technical data

90mm×108mm×64mm

Supports 24 V and 230 V valves Outputs: 3x Normally open contact, potential free

Suitable for: AC3
Rated current: 6 A
Output voltage: 230 V~
Protection type of device: IP 20
Module width: 6 MW

90 mm × 72 mm × 64 mm

Display element: operating/overload LED Nominal voltage: 230 V~, +10 %/-15 % Secondary: 30 V, +2 V/-2 V Rated frequency: 50 Hz/60 Hz

Outputs: 1

Nominal current: 640 mA Protection type of device: IP 20

Module width: 4 MW



Inputs: 4

	Binary input 4gang	
Article no.	BI-M-4.0.1	



	Switch	actuator	4gang
--	--------	----------	-------

SA-M-0.4.1

Description

Records 10 to 230 V AC/DC signals via 4 channels.

The information of the signal evaluation can be used for activating ABB-free@home® actuators or for recording status information.

Dimensions

90mm×36mm×64mm

(H×W×D)

Protection type of device: IP 20

Module width: 2 MW

For switching 4 independent 230 V~ loads. Each contact has a manual operation function independent of auxiliary voltage for additionally displaying the contact setting.

90mm×72mm×64mm

Outputs: 4 Type of load: AC1

Nominal current: 16 A, at cos φ 0.8

Output voltage: 230 V~ Type of load: AC3

Nominal current: 8 A, at $\cos \phi$ 0.45 Protection type of device: IP 20

Module width: 4 MW



Switch	actuator	2aana

Article no. SA-M-8.8.1



Blind actuator 4gang

BA-M-0.4.1

Description

The binary inputs can be used as an interface for convenient operation of free@home systems via potential free pushbuttons or for reading technical binary signals. The switching outputs can be switched independently as a

function of other sensors connected to the bus.

For controlling 4 independent blind or roller shutter drives. The outputs are inversely blocked.

Dimensions (H×W×D)

Technical data

90 mm × 144 mm × 64 mm

Technical data Inputs: 8

Polling voltage: 32 V Max. cable length: ≤100m

Outputs: 8 Suitable for: AC1

Rated current: 6 A, at $\cos \varphi$ 0.8 Output voltage: 230 V~ Suitable for: AC3

Rated current: 6 A, at $\cos \varphi$ 0.45 Protection class of device: IP 20

Module width: 8 MW

90 mm × 72 mm × 64 mm

Outputs: 4 Type of load: AC3 Nominal current: 6 A, at cos φ 0.45 Output voltage: 230 V~

Protection type of device: IP 20

Module width: 4 MW



	Dimming actuator, 4gang
Article no.	DA/M.4.210.2.1
Description	Multichannel universal dimming actuator optimised for dimming retrofit LED lamps (LEDi). Also suitable for dimming incandescent lamps, low-voltage halogen lights with conventional or electronic transformers, 230 V halogen lamps and dimmable energy-saving halogen lamps. Automatic load detection (can be deactivated). Separate N-connection per channel. Parallel connection of the outputs possible to increase the output power. Outputs can be connected in parallel in any configuration. Minimum load: 2 W.
Dimensions (H×W×D)	90 mm x 108 mm x 64 mm
Technical data	Rated voltage: 110 - 230 V~, +10 % / -10 % Rated frequency: 50 Hz - 60 Hz Outputs: 4x dimming channel Rated power: 2 - 210 W/VA Protection class (Device): IP 20 Temperature range (Device): -5 °C to 45 °C Dimensions: (L x W x D): 90 mm x 108 mm x 64 mm Mounting depth: 68 mm



Dimming actuator, 6gang

DA/M.6.210.2.1

Multichannel universal dimming actuator optimised for dimming retrofit LED lamps (LEDi). Also suitable for dimming incandescent lamps, low-voltage halogen lights with conventional or electronic transformers, 230 V halogen lamps and dimmable energy-saving halogen lamps. Automatic load detection (can be deactivated). Separate N-connection per channel. Parallel connection of the outputs possible to increase the output power. Outputs can be connected in parallel in any configuration. Minimum load: 2 W.

90 mm x 144 mm x 64 mm

Rated voltage: 110 - 230 V~, +10 % / -10 %
Rated frequency: 50 Hz - 60 Hz
Outputs: 6x dimming channel
Rated power: 2 - 210 W/VA
Protection class (Device): IP 20
Temperature range (Device): -5 °C to 45 °C
Dimensions: (L x W x D): 90 mm x 144 mm x 64 mm
Mounting depth: 68 mm





Module width: 8 MW

Heating actuator 12gang

Article no. HA-M-0.12.1

Heating actuator 6gang HA-M-0.6.1

Description

For controlling thermoelectric actuating drives in heating/cooling systems. The outputs are protected against short-circuit and overload.

For controlling thermoelectric actuating drives in heating/cooling systems. The outputs are protected against short-circuit and overload.

Dimensions (H×W×D) 90mm×144mm×64mm

Technical data

Outputs: 12 Type of load: resistive Nominal current: 160 mA Protection type of device: IP 20

Module width: 8 MW

90 mm × 72 mm × 64 mm

Outputs: 6


Type of load: resistive Nominal current: 160 mA Protection type of device: IP 20

Module width: 4 MW

Communicative and competent

The ABB partner close to you

Advice and assistance close to you. Your electrician will be happy to explain to you in detail the advantages of ABB-free@home® in a face-to-face discussion. This will allow home automation to be planned to suit your individual requirements.





free@home for iOS



free@home for Android



The ABB-free@home® app

The activation of the voice control in the ABB-free@home® app suffices to control the climate, lights and safety in the entire house via voice input: "Switch on the lamp in the living room", "Move all the blinds up", and whatever else you wish, without having to learn special commands, without laborious configuration. The previously defined names of rooms, floors and devices continue to be used without interruption. Everything remains in the one system for the future.



A member of the ABB Group Busch-Jaeger Elektro GmbH P.O. Box 58505 Lüdenscheid Germany

Freisenbergstraße 2 58513 Lüdenscheid Germany

www.busch-jaeger.com

info.bje@de.abb.com

Central sales service: Phone +49 2351 956-1600 Fax +49 2351 956-1700

abb.com/freeathome

